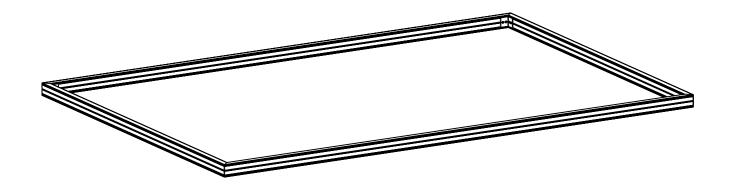
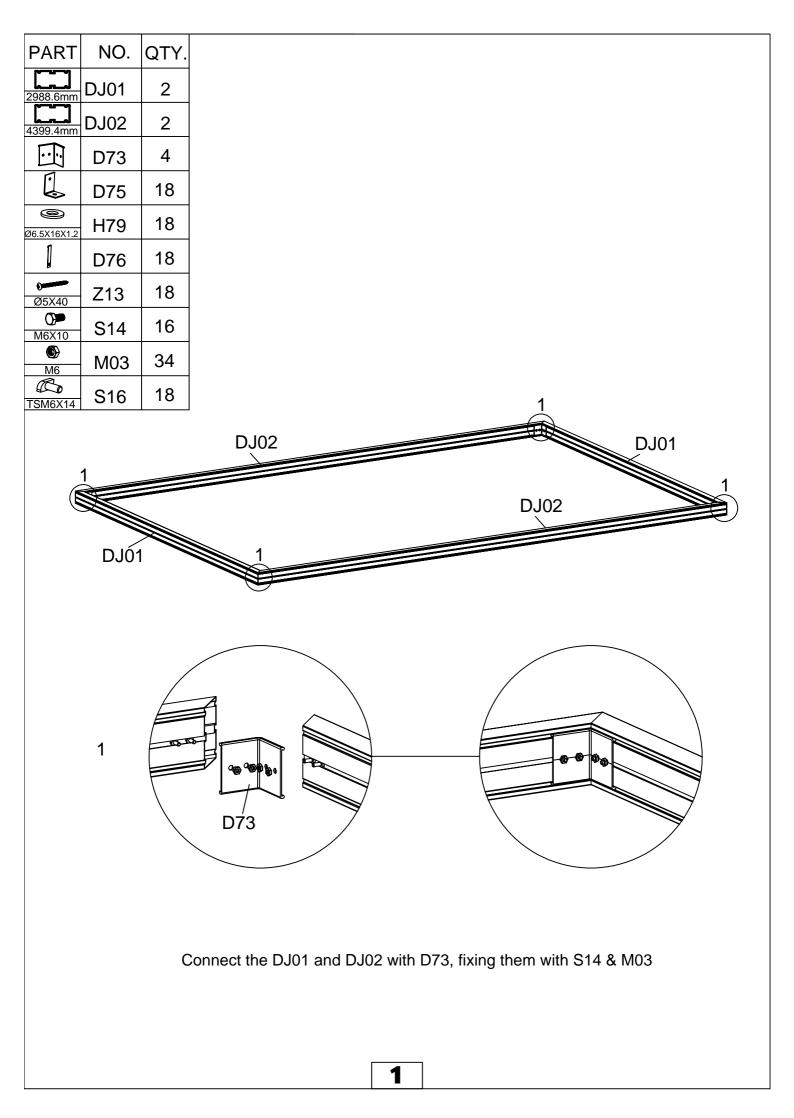
DANCOVER®

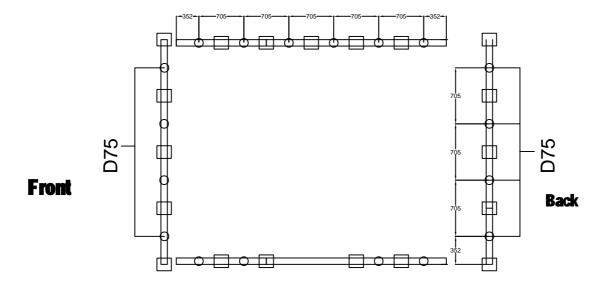
Manual for Base of Gazebo 4,36x2,95x0,09m

Assembly Instructions



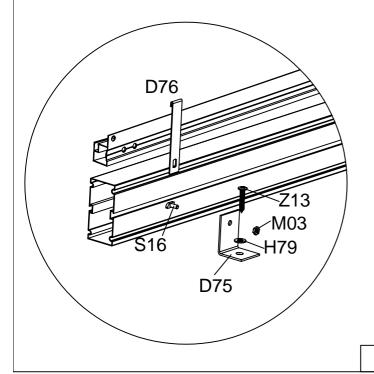
PRODUCT SIZE(LxWxH):Please refer to packing list PLEASE READ CAREFULLY BEFORE ASSEMBLY

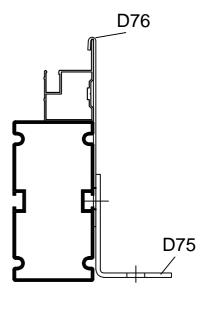




First lay out the cills, connectors and anchor brackets approximately in place, then tighten them with bolts and nuts which provided.

This shows a layout for D75 & D76's positions where it is placed in the middle of PC panel for each section.





Contact information

Head office:

Dancover A/S Lyngevej 16A, Nørre Herlev 3400 Hillerød Denmark

For more information please visit: www.dancovershop.com

National contact

Denmark:

denmark@dancover.com

UK:

uk@dancover.com

Germany:

germany@dancover.com

France:

france@dancover.com

Sweden:

sverige@dancover.com

Finland:

suomi@dancover.com

Poland:

polska@dancover.com

Luxembourg:

luxembourg@dancover.com

Portugal:

portugal@dancover.com

Spain:

espana@dancover.com

Italy:

italia@dancover.com

Switzerland:

schweiz@dancover.com

Austria:

austria@dancover.com

Norway:

norge@dancover.com

Nederland:

nederland@dancover.com

Ireland:

ireland@dancover.com

Belgium:

belgique@dancover.com